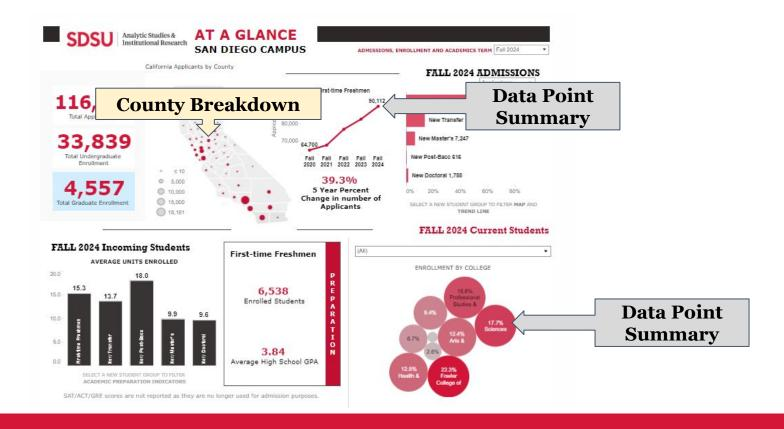
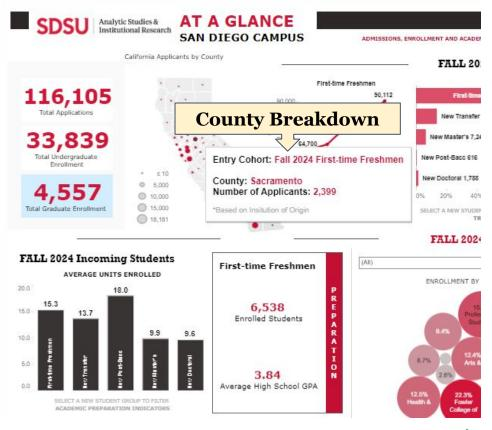
Data Profiles: Key Dashboard Features



Key Dashboard Features

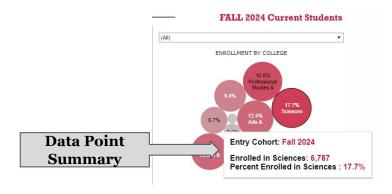


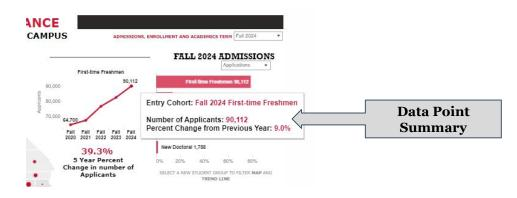


Click on any County Data Point to view the specific **County Breakdown**, including:

- Entry Cohort
- New Student Group
- County
- Number of Applications







Hover your cursor over...

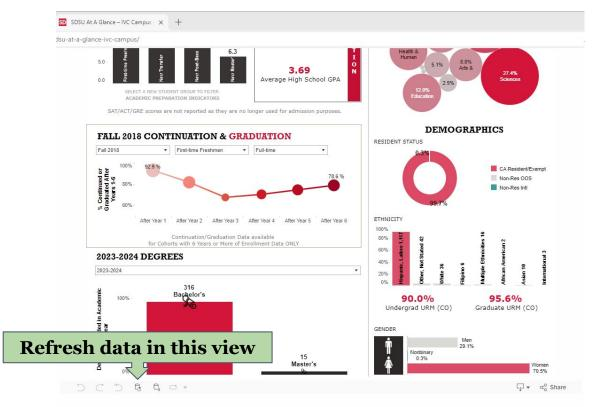


- Bars
- **❖** Maps
- Icons

...for a data point summary



Key Dashboard Features






Make sure your report contains the *most up-to-date information* by clicking the **Refresh data in this view icon** before downloading or sharing.



Key Dashboard Features

Veteran Student Profile



Expand/Condense Buttons

Use the **Expand/Condense Buttons*** to expand and condense
the categories to get to the view most
suited for your research purposes
and/or to a view which you would like
to download for your reporting needs

ary Affiliated Student Enrollment at SDSU by Student Level

	Fall 2020	Spring 2021	Fall 2021	Fall 2022	Spring 2023	Fall 2023	Spring 2024
Active Duty	76	71	67	54	26	49	38
National Guard	5	6	4	13	4	12	8
Reservist	58	63	74	74	36	47	45
Veteran	595	540	485	444	266	374	376
Military, Unspecified	6	3	4	4			
Total	740	683	634	589	332	482	467
Military Dependent	3,017	2,785	2,961	3,012	1,609	2,831	2,646
Total	3,017	2,785	2,961	3,012	1,609	2,831	2,646
Not Military	26,385	24,296	26,508	27,359	26,590	28,751	26,981
Total	26,385	24,296	26,508	27,359	26,590	28,751	26,981
	30,142	27,764	30,103	30,960	28,531	32,064	30,094
Active Duty	44	40	37	43	6	39	39
National Guard	2	1	1	3	1	4	3
Reservist	9	5	12	11	7	11	11
Veteran	95	95	118	111	60	112	108
Military, Unspecified			2				
Total	150	141	170	168	74	166	161
Military Dependent	320	298	317	329	106	309	271
Total	320	298	317	329	106	309	271
Not Military	3,900	3,648	4,252	4,266	4,258	4,033	3,776
Total	3,900	3,648	4,252	4,266	4,258	4,033	3,776
	4.370	4.087	4.739	4.763	4.438	4.508	4.208



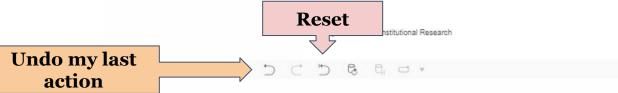
^{*} Note: These buttons are not visible until you hover your cursor over this space. Adjusting the view will not affect the data tables and they will reset after you leave the page.

Use **Undo my last action** when you want to go back to your prior customization

Use **Reset** when you want to reset the view to the default view and start over

		Total	150	141
	Military Dependent	Military Dependent	320	298
		Total	320	298
	Not Military	Not Military	3,900	3,648
		Total	3,900	3,648
	Total		4.370	4.087

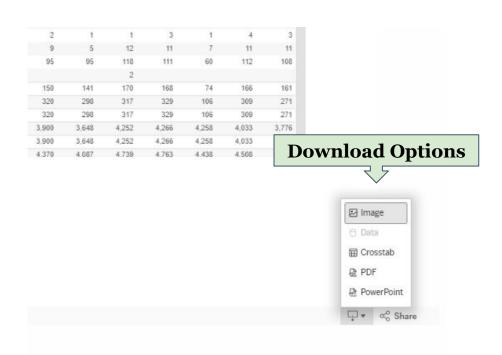
^{*} National Guard, verified (G) status identified starting in Spring 2015.



SDSH

Analytic Studies &





Required Notices

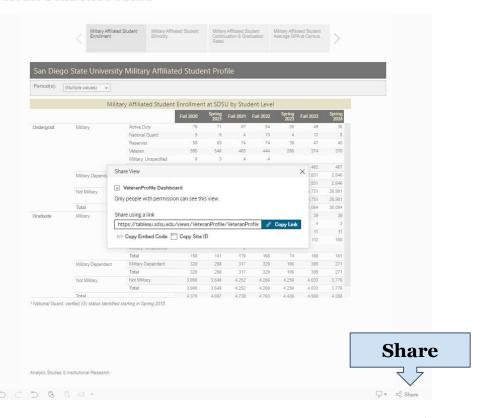
The **Download Options Menu** provides options for downloading a view, including as (a)(an):

- Image
- Data (when available)
- Crosstab
- PDF
- PowerPoint



A-Z Index

Veteran Student Profile



The **Share Button** provides options for sharing customized views with others, including via:

- Entering a Tableau Username
- Copying a link
- Copying an Embed Code
- Copying Site ID

